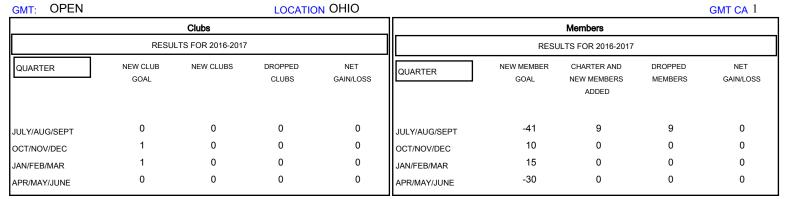
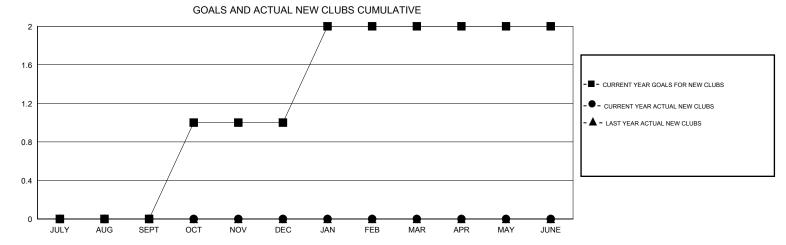


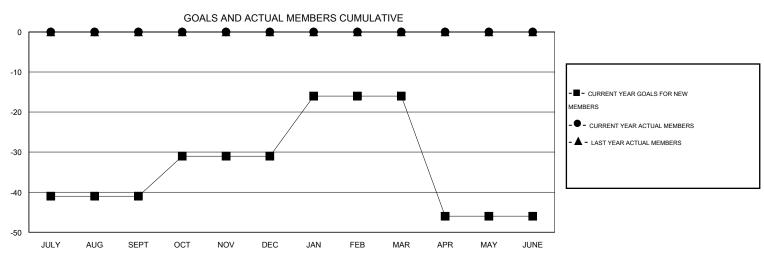
## MONTHLY MEMBERSHIP PROGRESS REPORT

## District 13 OH6

Results as of: 7/31/2016







DROPPED CLUBS: 0		6 CLUBS OF 64 ADDED 1 OR MORE NEW MEMBERS	GENDER DISTRIBUTION  MALE 1,396 (74.81%)		
DROPPED MEMBERS			FEMALE	470 (25.19%)	
DECEASED	4	CLICK HERE FOR HEALTH ASSESSMENT DATA			004
CLUB CANCELLED	0				384
OTHER	5		HEAD OF HOUSEHOLD 18		188
TOTAL	9		NON-HEAD OF HOUSEHOLD		196